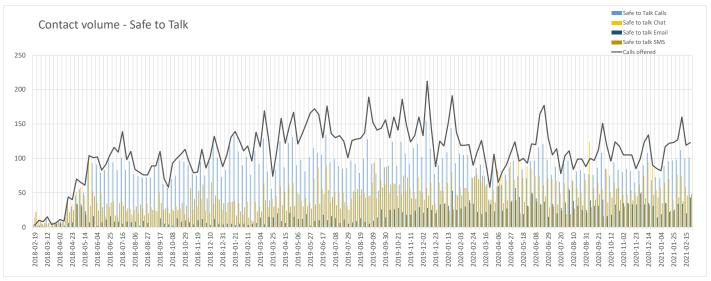
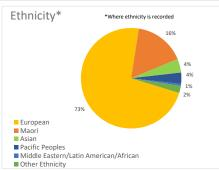
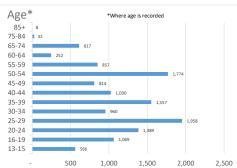
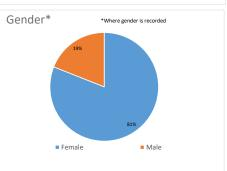
Homecare Medical

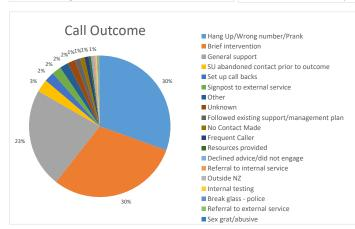
Total contacts 30,234 Total service users 16,550











Reason for Call 2% 134 94 (800 %) 6% 32%	■ Emotional support required ■ Hang up/wrong number ■ Advice required ■ Dont know where to get help ■ Call back ■ Just want to talk to someone who understands ■ Experiencing flashbacks ■ Info on another service ■ What 'do you do? ■ First time disclosure (haven't told anyone else) ■ Information on SH ■ Worried about someone else ■ Worried about myself/not feeling safe ■ Information on police process ■ Pornography use
30%	Reporting SH/abuse Legal definitions
	Advice About ProvidersPhysical Abuse

.3,529
N 885
.0,005
1,641
355
336
178
160

Highest % of calls by DHB	
Canterbury District Health Board	25%
Auckland District Health Board	12%
Northland District Health Board	11%
Counties Manukau District Health Board	8%
Waikato District Health Board	6%
Capital and Coast District Health Board	6%
Waitemata District Health Board	6%

Overall observations