Income Support Weekly Update

Week ending 10 September 2021

New Zealand Government



567 increase in the number of Jobseeker Support - Work Ready **recipients**, when comparing 10 September (113,316) with 3 September (112,749).

156 increase in the number of youth (18-24 year olds) receiving Jobseeker Support - Work Ready, when comparing 10 September (29,280) with 3 September (29,124).

822 increase in the number of people receiving a main benefit, when comparing 10 September (361,155) with 3 September (360,333).

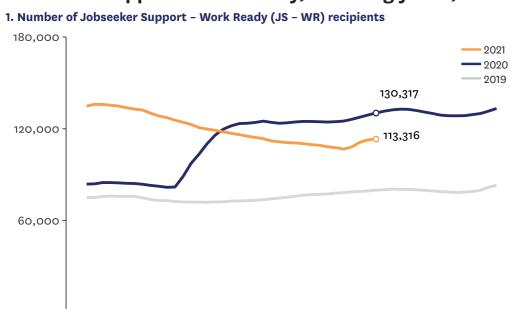
11.5 percent of the estimated workingage population were on a main benefit as at 10 September.

6.2 percent were on Jobseeker Support as at 10 September.

1,452 cancels into work for all main benefits in the week ending 10 September, from 1,797 in the week prior.

1,251 cancels into work from Jobseeker Support in the week ending 10 September, from 1,551 in the week prior.

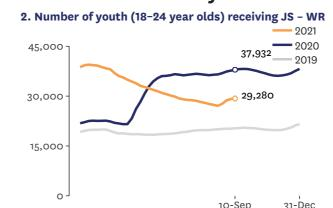
Jobseeker Support - Work Ready, including youth, and Health Condition and Disability

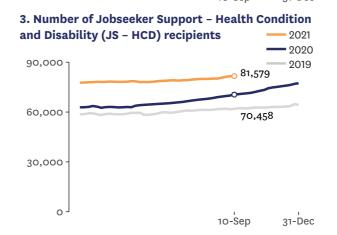


All data contained in this document has been randomly rounded to a base of 3 as part of MSD's confidentiality policy. Data in this A3 has been rounded independently from the associated data file, and therefore figures may not match when comparing the two. More information on the confidentiality policy can be found here: https://www.msd.govt.nz/about-msd-and-our-work/tools/how-we-keep-data-private.html

The supporting data file can be found here:

https://www.msd.govt.nz/documents/about-msd-and-our-work/publications-resources/statistics/weekly-reporting/2021/sep/data-file-income-support-and-wage-subsidy-weekly-update-10-september-2021.xlsx

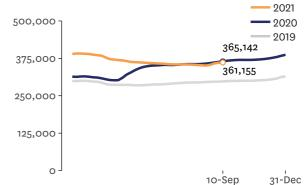




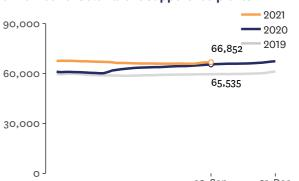
Main benefits

Unless otherwise stated, all main benefit numbers are ages 18-64, including grants and cancels.



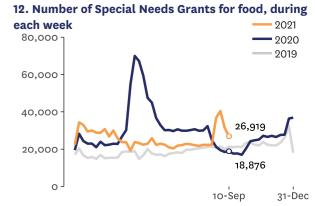


10. Number of Sole Parent Support recipients



Hardship assistance

Hardship grants are all ages.



13. Number of Emergency Housing Special Needs



Grants and cancels for Jobseeker Support (JS)

5,000

4,000

3,000

1,000

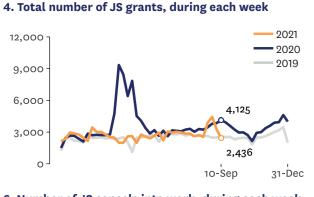
10-Sep

5. Total number of JS cancels, during each week

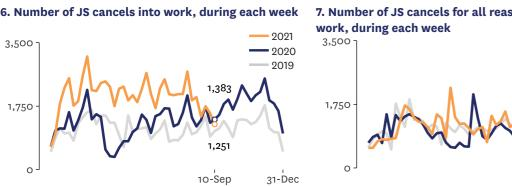
2020

2021

- 2020

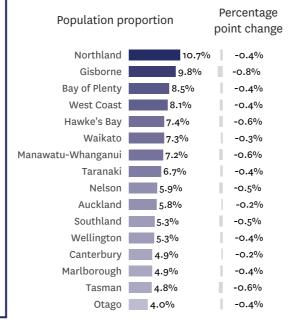


7. Number of JS cancels for all reasons other than

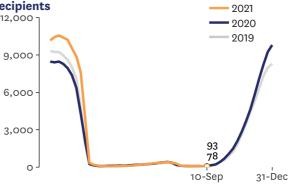


Regional JS total (WR and HCD)

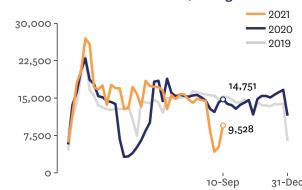
8. Percentage of the estimated New Zealand population aged 18-64 receiving JS, by Regional Council, compared with the same time last year



11. Number of Jobseeker Support Student Hardship recipients ____ 2021



14. Number of Benefit Advances, during each week



Main benefit numbers refer to the number of people who are in primary receipt.

Hardship grants are counts of grants, rather than clients. A client can receive multiple grants. Special Needs Grants are the sum of grants during each week. During a week with a public holiday, the number of hardship grants may decrease, due to fewer contact hours with clients.

For population proportions, the estimated New Zealand resident population is used, as at the most recent June estimate available for the relevant period

Caution should be exercised when comparing data between weekly, monthly, and quarterly data releases. Some data provided by MSD is the exact count as at the end of a week, month, or quarter, while other data is a sum of administrative actions during a period. Data that is summed over a reporting period includes grants and cancels, and hardship grants

All percentages and proportions are calculated after random rounding has been applied. This may result in small variations when compared