# **Income Support Weekly Update**

## Week ending 1 October 2021

900 decrease in the number of Jobseeker Support - Work Ready recipients, when comparing 1 October (112,056) with 24 September (112,956).

294 decrease in the number of youth (18-24 year olds) receiving Jobseeker Support - Work Ready, when comparing 1 October (28,815) with 24 September (29,109).

906 decrease in the number of people receiving a main benefit, when comparing 1 October (359,496) with 24 September (360,402).

**11.4** percent of the estimated workingage population were on a main benefit as at 1 October.

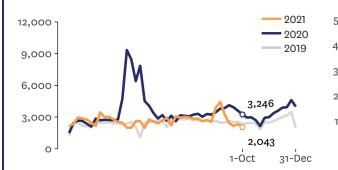
6.2 percent were on Jobseeker Support as at 1 October.

### Jobseeker Support - Work Ready, including youth, and Health Condition and Disability

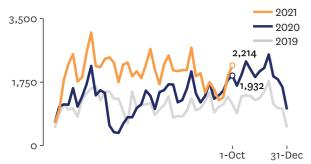
2. Number of youth (18-24 year olds) receiving JS - WR 1. Number of Jobseeker Support - Work Ready (JS - WR) recipients 180,000 45,000 202 38,124 2020 2019 132,837 30,000 28.81 120,000 112,056 15,000 1-Oct 31-Dec 60,000 3. Number of Jobseeker Support - Health Condition and Disability (JS - HCD) recipients 90,000 81,579 71,280 0 1-Oct 60,000 31-Dec All data contained in this document has been randomly rounded to a base of 3 as part of MSD's confidentiality **policy**. More information on the confidentiality policy can be found here: 30,000 https://www.msd.govt.nz/about-msd-and-our-work/tools/how-we-keep-data-private.html The supporting data file can be found here: https://www.msd.govt.nz/documents/about-msd-and-our-work/publications-resources/statistics/weeklyreporting/2021/oct/data-file-income-support-and-wage-subsidy-weekly-update-1-october-2021.xlsx 31-Dec 1-Oct **Regional JS total** 

### Grants and cancels for Jobseeker Support (JS)

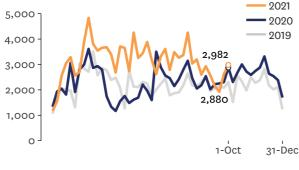
4. Total number of JS grants, during each week



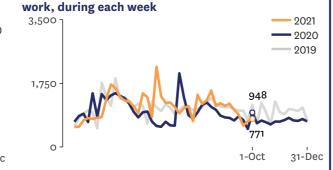
### 6. Number of JS cancels into work, during each week

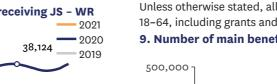


### 5. Total number of JS cancels, during each week





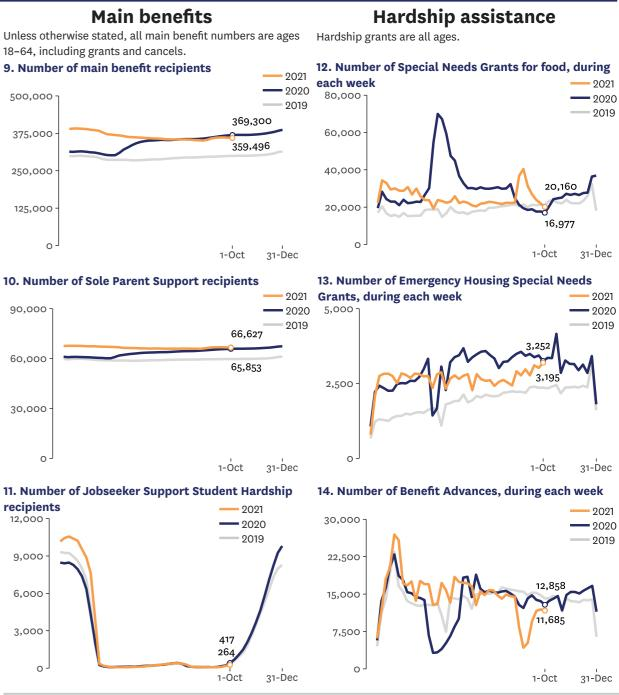


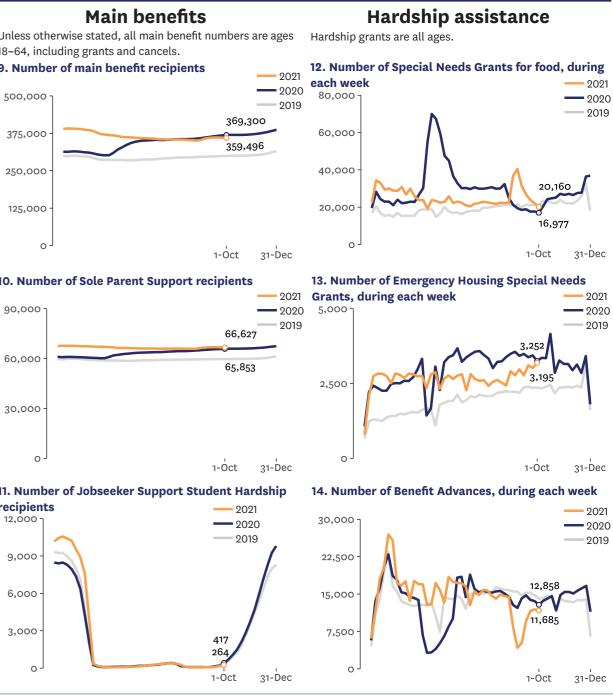


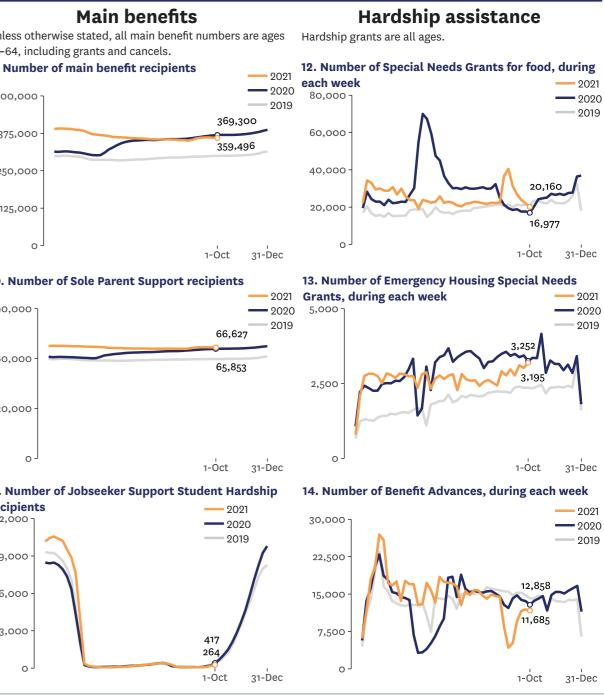
2021

2020

2019







Main benefit numbers refer to the number of people who are in primary receipt.

Hardship grants are counts of grants, rather than clients. A client can receive multiple grants. Special Needs Grants are the sum of grants during each week. During a week with a public holiday, the number of hardship grants may decrease, due to fewer contact hours with clients.

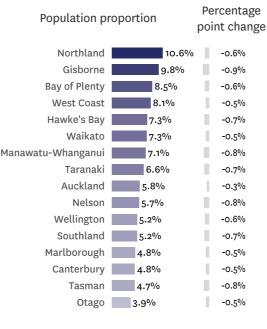
For population proportions, the estimated New Zealand resident population is used, as at the most recent June estimate available for the relevant period

Caution should be exercised when comparing data between weekly, monthly, and quarterly data releases. Some data provided by MSD is the exact count as at the end of a week, month, or quarter, while other data is a sum of administrative actions during a period. Data that is summed over a reporting period includes grants and cancels, and hardship grants

All percentages and proportions are calculated after random rounding has been applied.

## (WR and HCD)

8. Percentage of the estimated New Zealand population aged 18-64 receiving JS, by Regional Council, compared with the same time last year





### 2,562 cancels into work for all main benefits

in the week ending 1 October, from 2,223 in the week prior.

2,214 cancels into work from Jobseeker Support in the week ending 1 October, from 1,908 in the week prior.