Income Support Weekly Update

Week ending 18 June 2021

540 decrease in the number of Jobseeker Support - Work Ready recipients, when comparing 18 June (111,507) with 11 June (112,047).

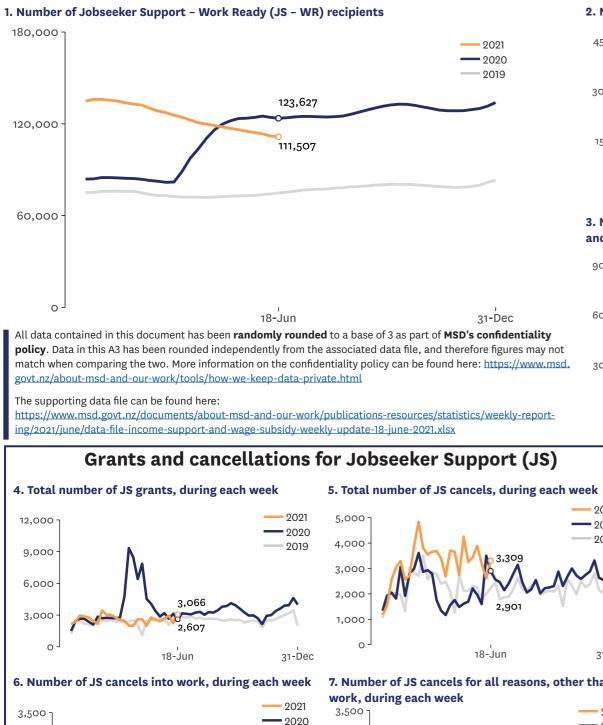
285 decrease in the number of youth (18-24 year olds) receiving Jobseeker Support - Work Ready, when comparing with 18 June (29,022) 11 June (29,307).

333 decrease in the number of people receiving a main benefit, when comparing 18 June (354,870) with 11 June (355,203).

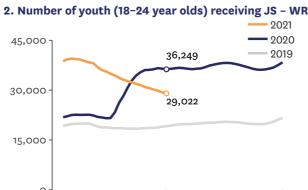
11.3 percent of the estimated workingage population were on a main benefit as at 18 June.

6.1 percent were on Jobseeker Support as at 18 June.

Jobseeker Support - Work Ready, including youth, and Health Condition and Disability



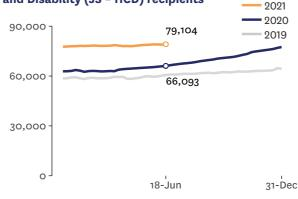
18-Jur





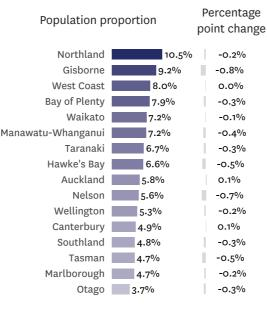
18-Jun

31-Dec



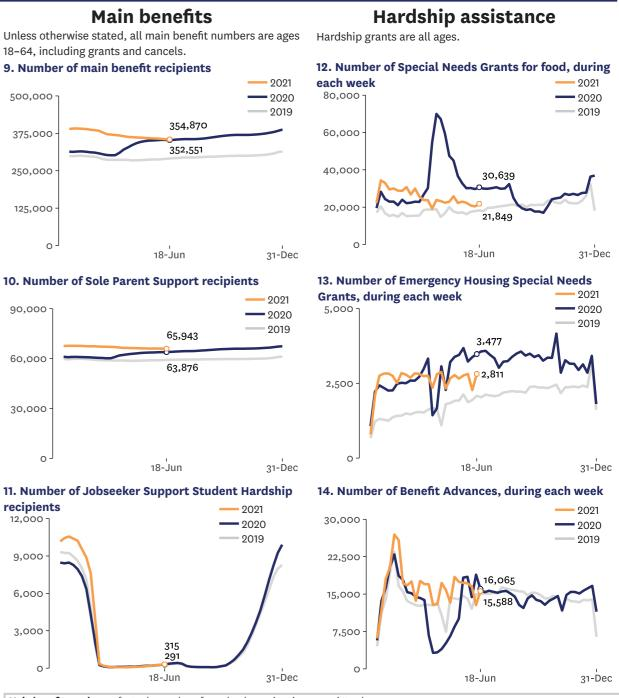
Regional JS total (WR and HCD)

8. Percentage of the estimated New Zealand population aged 18-64 receiving JS, by Regional Council, compared with the same time last year

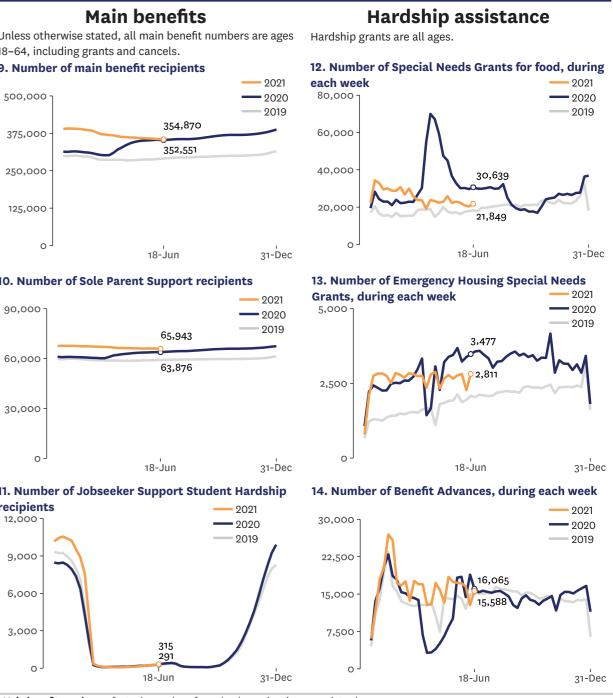


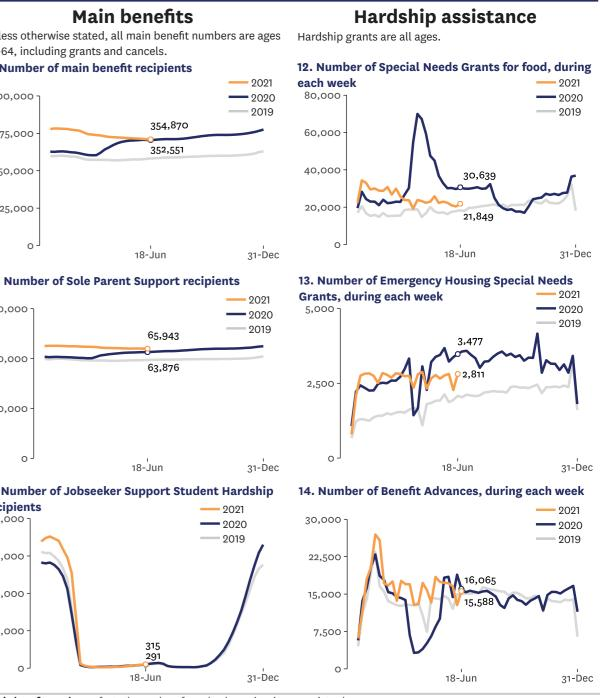
Main benefits

18-64, including grants and cancels.









Main benefit numbers refer to the number of people who are in primary receipt only.

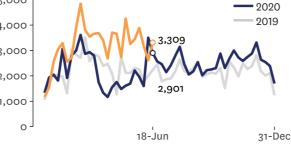
Hardship grants are counts of grants, rather than clients. A client can receive multiple grants. Special Needs Grants (SNGs) are the sum of grants during each week. During a week with a public holiday, the number of hardship grants may decrease, due to fewer contact hours with clients.

For population proportions, the estimated New Zealand resident population is used, as at the most recent June estimate available for the relevant period

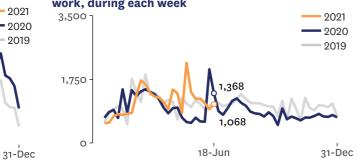
quarterly data releases.

with the numbers in the supporting data file.

2021



7. Number of JS cancels for all reasons, other than



New Zealand Government



MINISTRY OF SOCIAL DEVELOPMENT TE MANATŪ WHAKAHIATO ORA

2,553 cancels into work for all main benefits

in the week ending 18 June, from 1,917 in the week prior.

2,241 cancels into work from Jobseeker Support in the week ending 18 June, from 1,692 in the week prior.

There may be variations when comparing quarterly and monthly, to weekly data reported by MSD. This is due to the different business rules used, allowing for processing time for payments. Caution should be exercised when comparing data between weekly, monthly, and

All percentages and proportions are calculated after random rounding has been applied. This may result in small variations when compared