Income Support Weekly Update

Week ending 2 July 2021

156 decrease in the number of Jobseeker Support - Work Ready recipients, when comparing 2 July (110,790) with 25 June (110,946).

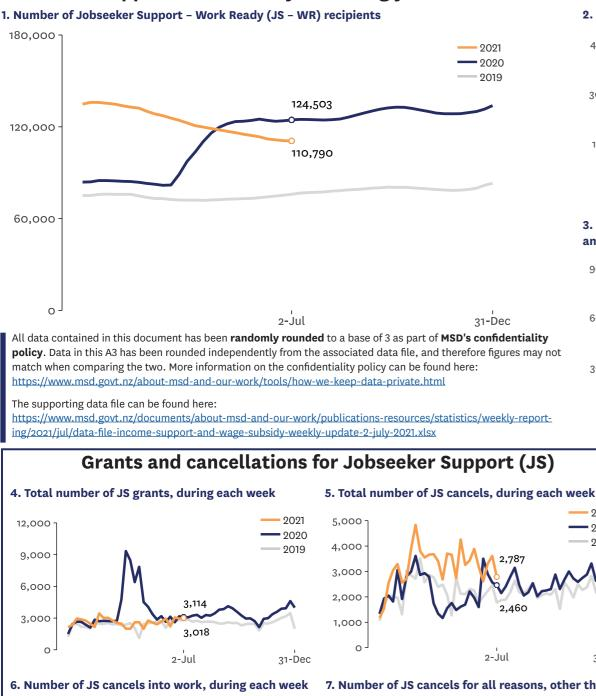
72 decrease in the number of youth (18-24 year olds) receiving Jobseeker Support - Work Ready, when comparing 2 July (28,767) with 25 June (28,839).

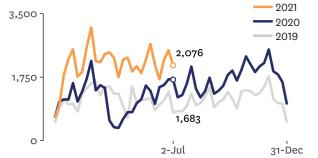
192 increase in the number of people receiving a main benefit, when comparing 2 July (354,747) with 25 June (354,555).

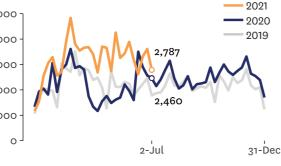
11.3 percent of the estimated workingage population were on a main benefit as at 2 July.

6.1 percent were on Jobseeker Support as at 2 July.

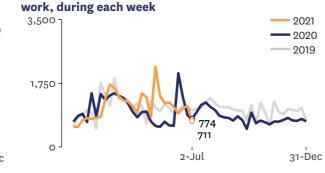
Jobseeker Support - Work Ready, including youth, and Health Condition and Disability

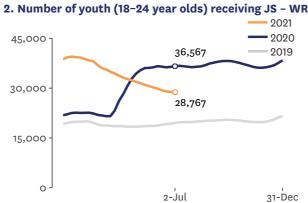




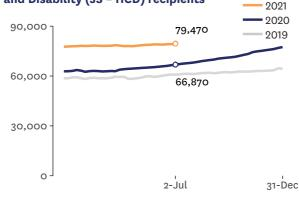


7. Number of JS cancels for all reasons, other than



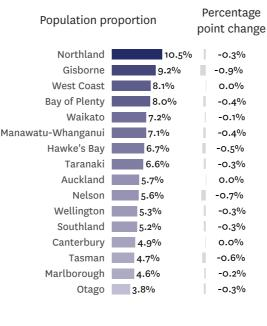


3. Number of Jobseeker Support - Health Condition and Disability (JS - HCD) recipients



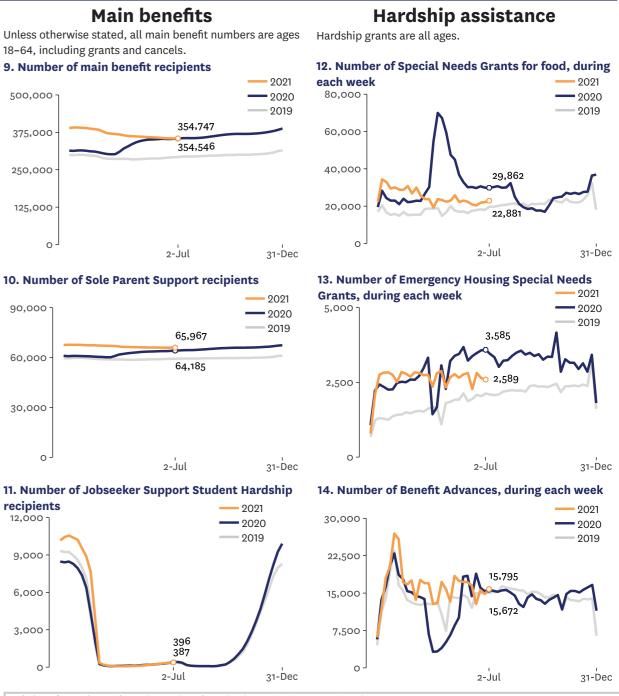
Regional JS total (WR and HCD)

8. Percentage of the estimated New Zealand population aged 18-64 receiving JS, by Regional Council, compared with the same time last year

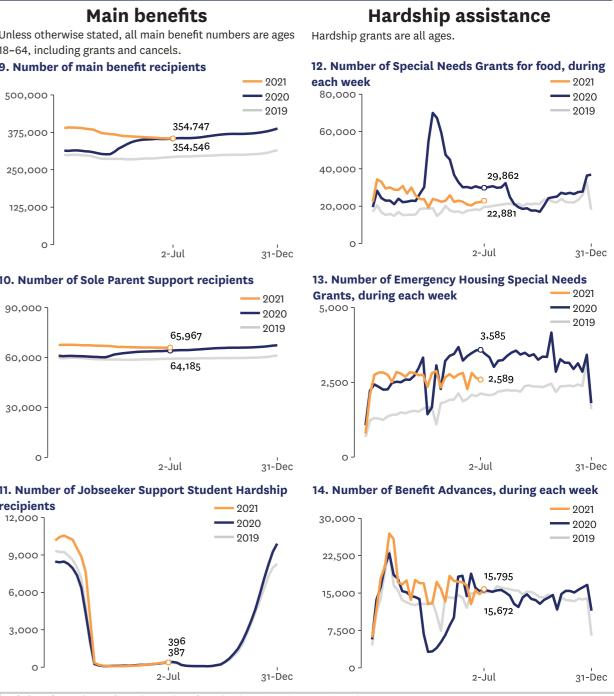


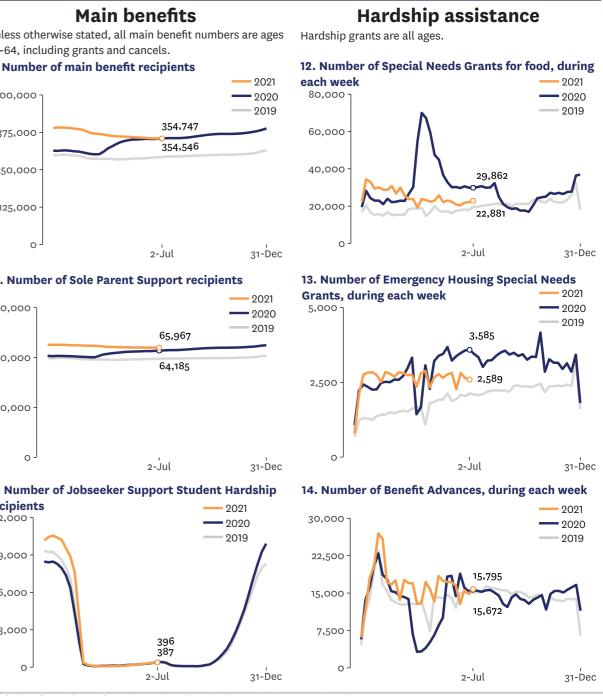
Main benefits

18-64, including grants and cancels.









Main benefit numbers refer to the number of people who are in primary receipt only.

Hardship grants are counts of grants, rather than clients. A client can receive multiple grants. Special Needs Grants (SNGs) are the sum of grants during each week. During a week with a public holiday, the number of hardship grants may decrease, due to fewer contact hours with clients.

For population proportions, the estimated New Zealand resident population is used, as at the most recent June estimate available for the relevant period

quarterly data releases.

with the numbers in the supporting data file.

New Zealand Government



MINISTRY OF SOCIAL DEVELOPMENT TE MANATŪ WHAKAHIATO ORA

2,370 cancels into work for all main benefits

in the week ending 2 July, from 2,805 in the week prior.

2,076 cancels into work from Jobseeker Support in the week ending 2 July, from 2,487 in the week prior.

There may be variations when comparing quarterly and monthly, to weekly data reported by MSD. This is due to the different business rules used, allowing for processing time for payments. Caution should be exercised when comparing data between weekly, monthly, and

All percentages and proportions are calculated after random rounding has been applied. This may result in small variations when compared