Income Support Weekly Update

Week ending 13 August 2021

New Zealand Government



909 decrease in the number of Jobseeker Support - Work Ready recipients, when comparing 13 August (106,734) with 6 August (107,643).

306 decrease in the number of youth (18-24 year olds) receiving Jobseeker Support - Work Ready, when comparing 13 August (27,072) with 6 August (27,378).

981 decrease in the number of people receiving a main benefit, when comparing 13 August (350,886) with 6 August (351,867).

11.2 percent of the estimated workingage population were on a main benefit as

6.0 percent were on Jobseeker Support

recipients

9,000

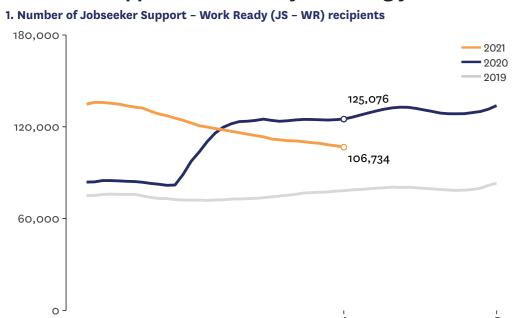
6,000

3,000

2,286 cancels into work for all main benefits in the week ending 13 August, from 2,235 in the week prior.

1,995 cancels into work from Jobseeker Support in the week ending 13 August, from 1,914 in the week prior.

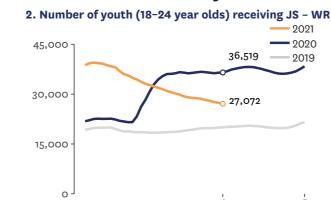
Jobseeker Support - Work Ready, including youth, and Health Condition and Disability

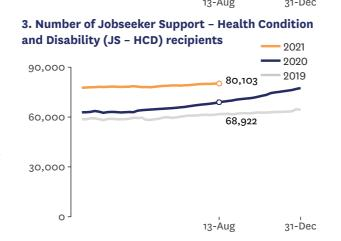


All data contained in this document has been randomly rounded to a base of 3 as part of MSD's confidentiality policy. Data in this A3 has been rounded independently from the associated data file, and therefore figures may not match when comparing the two. More information on the confidentiality policy can be found here: https://www.msd.govt.nz/about-msd-and-our-work/tools/how-we-keep-data-private.html

The supporting data file can be found here:

https://www.msd.govt.nz/documents/about-msd-and-our-work/publications-resources/statistics/weekly-reporting/2021/aug/data-file-income-support-and-wage-subsidy-weekly-update-13-august-2021.xlsx

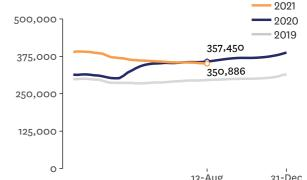




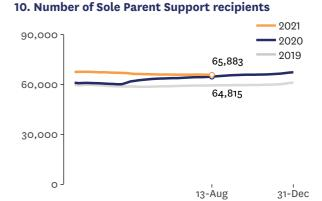
Main benefits

Unless otherwise stated, all main benefit numbers are ages 18-64, including grants and cancels.



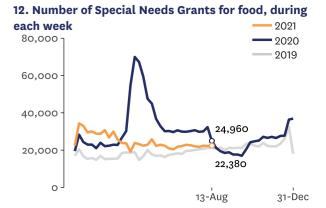


31-Dec



Hardship assistance





13. Number of Emergency Housing Special Needs



Grants and cancels for Jobseeker Support (JS)

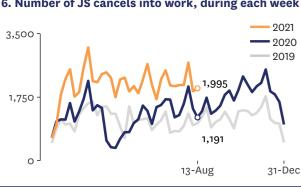
4,000

3,000

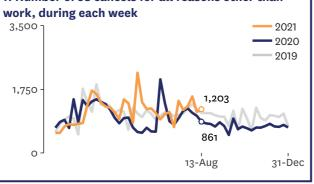
1,000





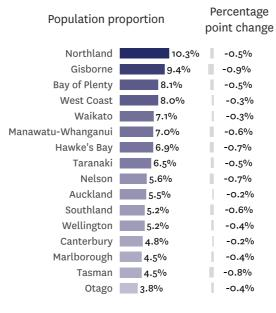






Regional JS total (WR and HCD)

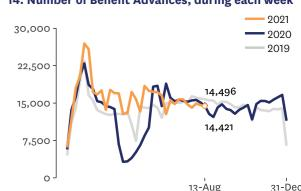
8. Percentage of the estimated New Zealand population aged 18-64 receiving JS, by Regional Council, compared with the same time last year



11. Number of Jobseeker Support Student Hardship ____ 2021

2019

14. Number of Benefit Advances, during each week



Main benefit numbers refer to the number of people who are in primary receipt.

13-Aug

Hardship grants are counts of grants, rather than clients. A client can receive multiple grants. Special Needs Grants are the sum of grants during each week. During a week with a public holiday, the number of hardship grants may decrease, due to fewer contact hours with clients.

For population proportions, the estimated New Zealand resident population is used, as at the most recent June estimate available for the relevant period

There may be variations when comparing quarterly and monthly, to weekly data reported by MSD. This is due to the different business rules used, allowing for processing time for payments. Caution should be exercised when comparing data between weekly, monthly, and quarterly data releases

All percentages and proportions are calculated after random rounding has been applied. This may result in small variations when compared with the numbers in the supporting data file