Income Support | Monthly Benefits Update | June 2022

Main benefits population percentage

11.0 •/

of the estimated working-age population received a main benefit as at June 2022.

Main benefits recipients (Graph 1)

↓ **1,818** decrease

when comparing June 2022 (344,622) with May 2022 (346,440).

Main benefits

cancels into work (Graph 5)

↓ **1,452** decrease

when comparing June 2022 (8,313) with May 2022 (9,765).

Jobseeker Support Work Ready recipients

(Graph 10)

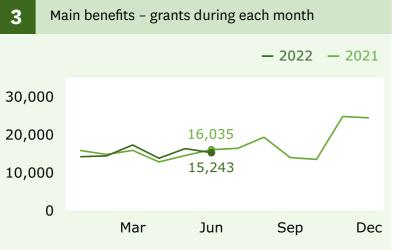
178 decrease Q

when comparing June 2022 (100,086) with May 2022 (101,064).

* Ethnicity is reported using 'total response' methodology. Total response ethnicity percentages are calculated by dividing the number of people who identify with each ethnic group by the total number of people who report an ethnicity (this excludes people who have not specified an ethnicity). For more information, please go to: www.msd.govt.nz/about-msd-andour-work/tools/how-we-report-ethnicity.html

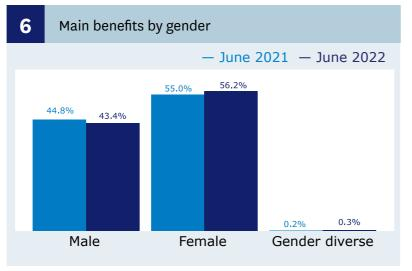
For the full set of data and supporting information, please go to: www.msd.govt.nz/about-msdand-our-work/publications-resources/statistics/ monthly-reporting/

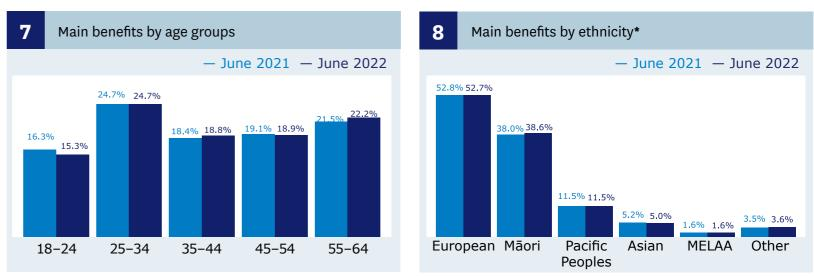






Main benefits demographics

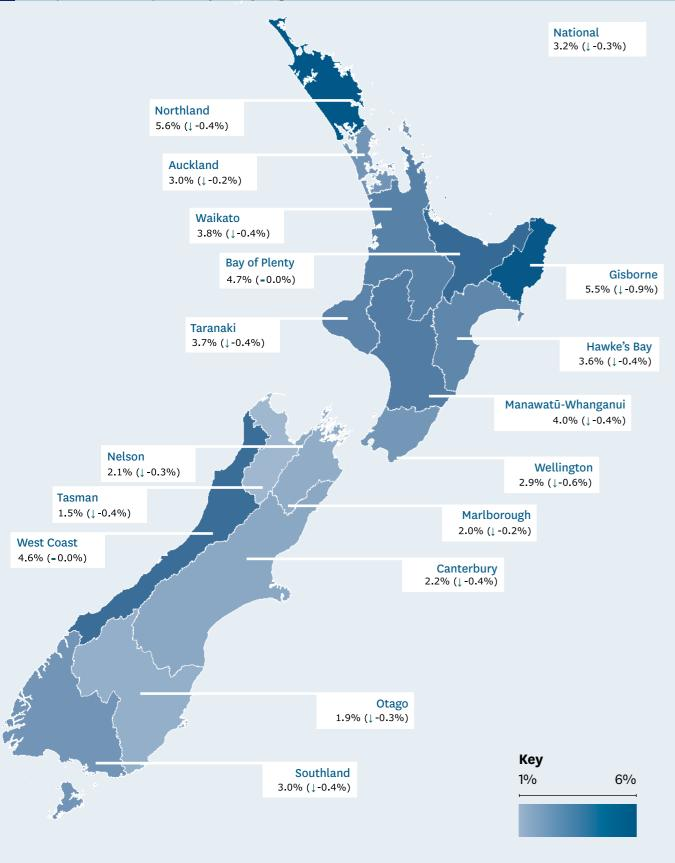


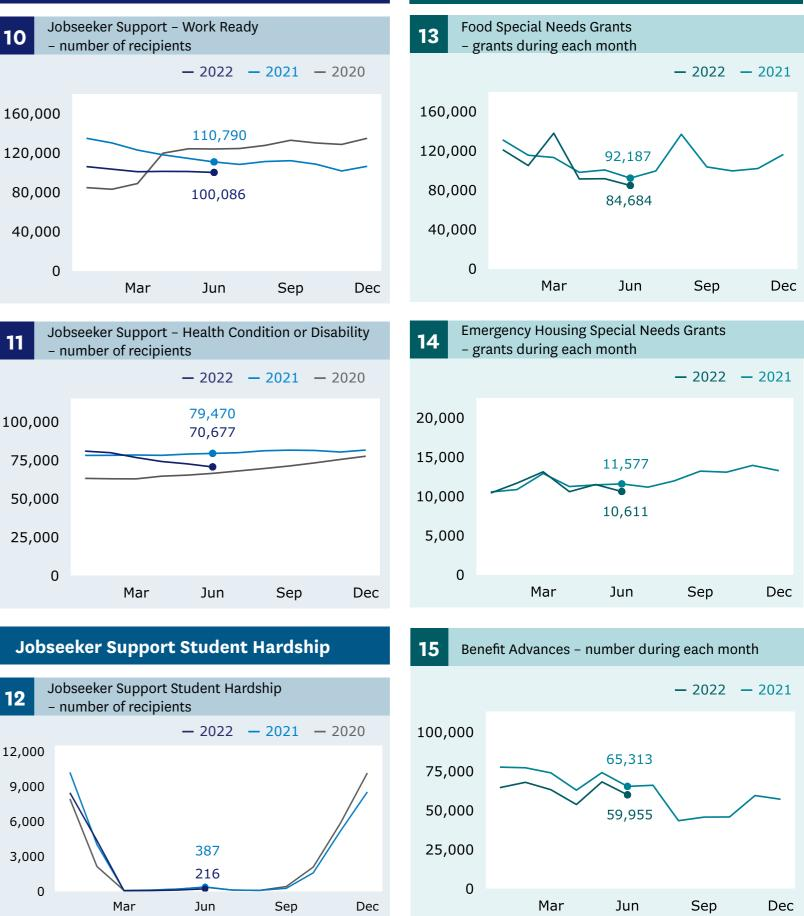


Jobseeker Support

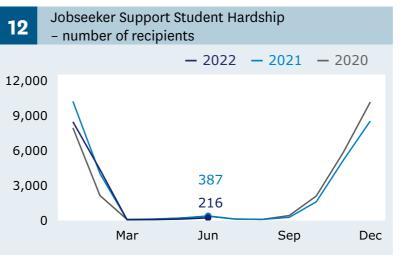
9

Population proportion receiving Jobseeker Support - Work Ready and percentage point change, compared with the previous year, by Regional Council





11		seeker Support – Health Condition or Disability umber of recipients				14
			- 2022	- 2021	<u> </u>	
100,000			79,470 70,677			20,0
75,000						15,0
50,	000					10,0
25,000						5,0
	0	Mar	Jun	Sep	Dec	
		Mai	Juli	Sep	Dec	



2 of 2

Hardship assistance

MINISTRY OF SOCIAL DEVELOPMENT

MANATŪ WHAKAHJATO ORA