# **Emergency Housing SNGs** | Sep 2023 |

Emergency housing is short-term accommodation (usually in motels) for individuals who have an urgent need because they are unable to remain in their usual place of residence. It is funded through Special Needs Grants that clients apply for when they cannot access accommodation and we have explored all the other options available to them. Grants can cover between one and 21 nights of accommodation at a time

#### Amount granted Sep 2023

# \$28.4M

\$2M less than last month

## Monthly Emergency **Housing Special Needs Grants**

8,328 687 less than last month

Households in emergency housing as at 30 September 3,333 63 fewer than last month

Adults in emergency housing as at 30 Sep

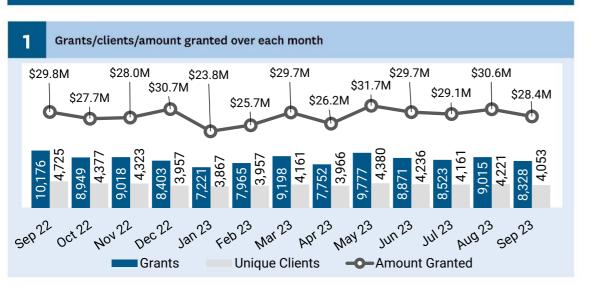
3,735 60 fewer than last month

Children in emergency housing as at 30 Sep 3,519

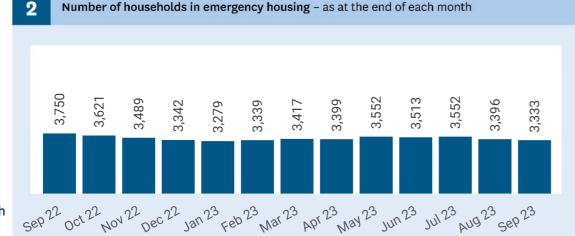
15 fewer than last month

Note: Households living in Contracted Emergency Housing (CEH) in Rotorua are not included in this reporting. The new model is being piloted in Rotorua. Reporting of the number of households in CEH is currently unavailable.

Random rounding has been applied to these figures. Figures in tables may not add up to the total due to random rounding.



Emergency housing - over the month and historic numbers



Number of households in emergency housing - as at the end of each month

#### Commentary

The number of Emergency Housing Special Needs Grants (EH-SNGs) decreased by 687 from last month (a 7.6 percent decrease). There was \$2 million less granted during September 2023 than for August 2023 (a 7.3 percent decrease).

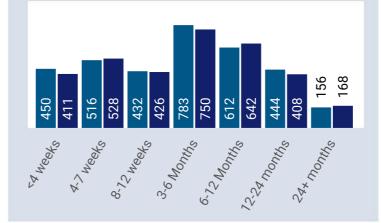
The number of households in emergency housing has decreased for the second consecutive month. At the end of September 2023, the number of households decreased from August by 63 (1.9 percent). The decrease was driven mostly by Waikato (72 fewer households in emergency housing) and the Other region (42 fewer households). Bay of Plenty, Central and Canterbury also saw decreases.





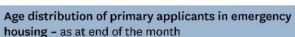
Households by duration in emergency housing - as at end of the month





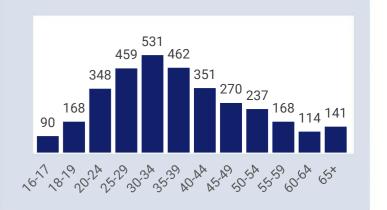
5

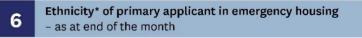


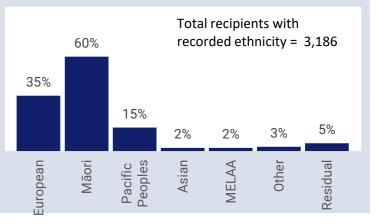


MINISTRY OF SOCIAL DEVELOPMENT

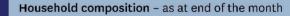
MANATŪ WHAKAHIATO ORA

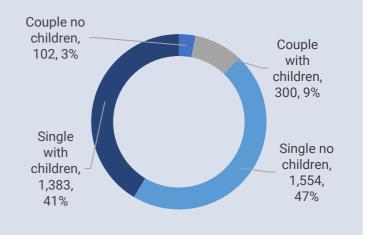












# Public Housing Register | 30 Sep 2023 |

The Public Housing Register is a non-time bound list of all applicants eligible to be placed in public housing. Applicants complete a public housing assessment which determines eligibility and priority for public housing against an agreed set of criteria, which is then used to assist the public housing provider in matching to the most appropriate property.

As at 30 Sep 2023

**Housing Register** 

25,284 201 more than last month

# **Transfer Register\***

5,010 21 fewer than last month

**Public Housing** Register

30,294 183 more than last month

New applications that entered the Public Housing Register 1,929

342 fewer than last month

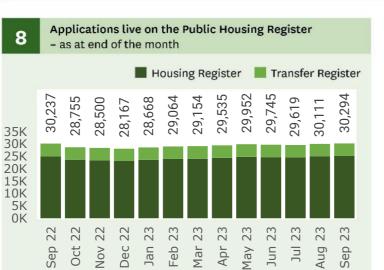
Housed in public housing 654 102 fewer than last month

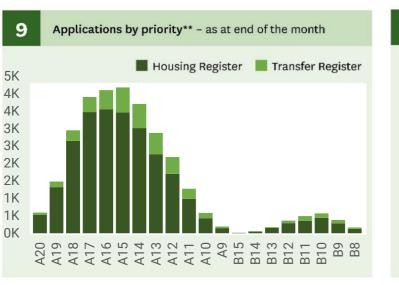
\*People who already live in public housing, but have applied and are eligible to transfer to another property are placed on the Transfer Register.

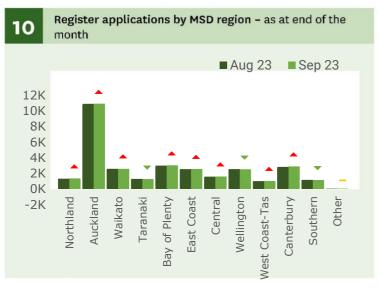
\*\*Graph 9 - Info on the SAS criteria used to determine eligibility and priority can be found here: www.workandincome.govt.nz/ map/social-housing/assessmentof-eligibility/index.html


Random Rounding has been applied to these figures. Figures in tables may not add up to the total due to random rounding.

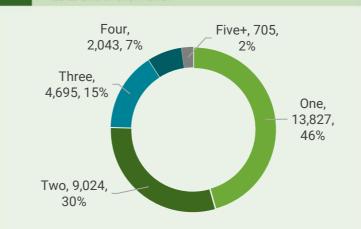
### **Public Housing Register numbers**



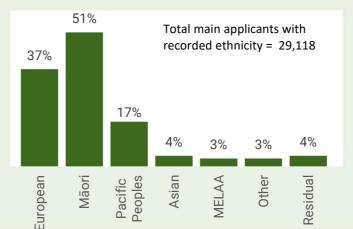




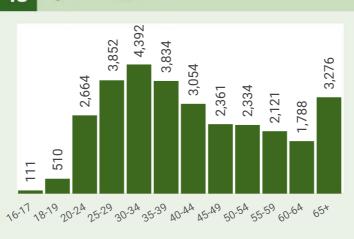




Percentage of main applicants, by ethnicity 12 - as at end of the month



Age of main applicant - as at end of the month 13



### **Public Housing Register flow**



Commentary

The number of Public Housing Register applications increased by 183 (0.6 percent) to 30,294 at the end of September 2023. There were 342 fewer new applications in September 2023 compared to August 2023 however (a decrease of 15.1 percent).

There were fewer applications housed compared to August 2023 (a decrease of 13.5 percent) which likely affected the overall number of applications on the register.

MSD reports total response ethnicity. This means if a person identifies with more than one ethnic group, they are counted in each applicable group and the sum of responses for all ethnic groups may exceed 100%. For more information www.msd.govt.nz/about-msd-and-our-work/tools/howwe-report-ethnicity.html. Note, MELAA refers to Middle Eastern, Latin American, and African.



#### MINISTRY OF SOCIAL DEVELOPMENT TE MANATŪ WHAKAHIATO ORA

Priority A and B applications live on the register 30 Sep: 30,294 31 Aug: 30,111	Housed in public housing Sep: 654 Aug: 756
Provisional offer approved 30 Sep: 387 31 Aug: 369	
<b>On hold</b> 30 Sep: 765 31 Aug: 759	Register exits
<b>Closure pending</b> 30 Sep: 2,298 31 Aug: 2,712	- for other reasons <sup>4</sup> Sep: 1,338 Aug: 1,227
Total applications in the system 30 Sep: 33,744 31 Aug: 33,948	<sup>3</sup> <sup>4</sup> This includes C and D priority applications who have exited because their priority has decreased