## COVID vaccination rates for MSD main benefit working-age clients | Update # 1



Vaccine data up to 12 October 2021
Benefit population as at 30 June 2021

Total benefit population

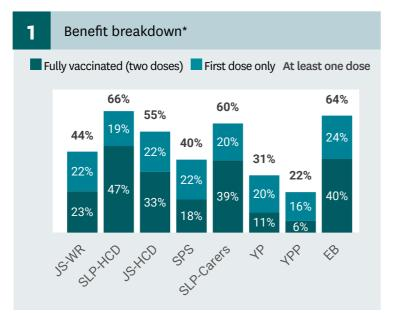
354,100

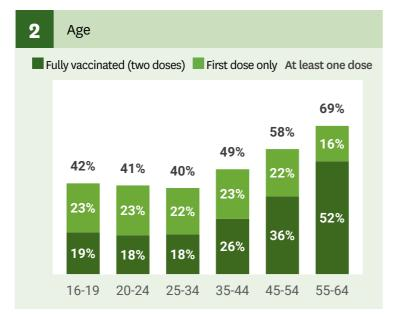
51% at least one dose

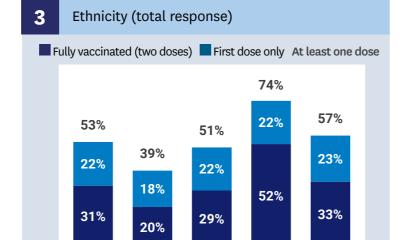
30%

fully vaccinated (two doses)

21% first dose only







Pacific

People

Asian

Other

ΝZ

European

Māori



## Benefit breakdown

JS-WR = Jobseeker Support - Work Ready

JS-HCD = Jobseeker Support - Health Conditions and Disability SLP-HCD = Supported Living Payment - Health Conditions and Disability

SLP-Carers = Supported Living Payment - Carers

YP = Youth Payment

YPP = Young Parent Payment

EB = Emergency Benefit

SPS = Sole Parent Support

**Disclaimer:** These results are not official statistics. They have been created for research purposes from the Integrated Data Infrastructure (IDI) which is carefully managed by Stats NZ. For more information about the IDI please visit <a href="https://www.stats.govt.nz/integrated-data">www.stats.govt.nz/integrated-data</a>.

